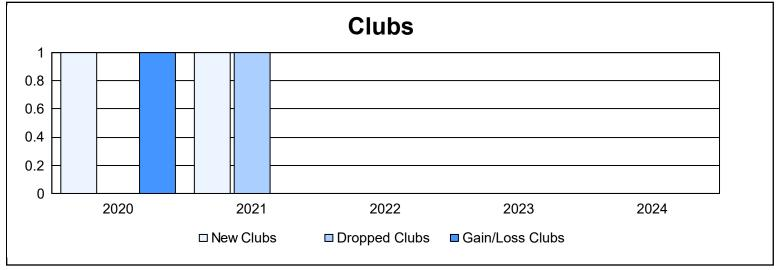
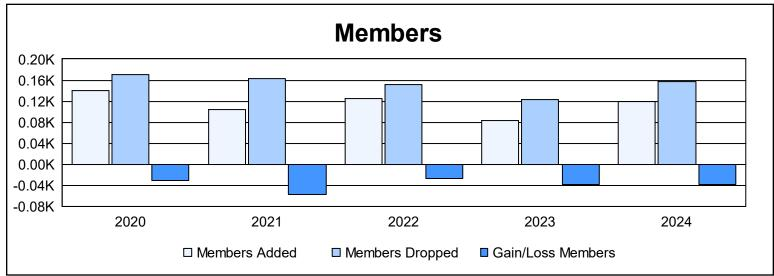
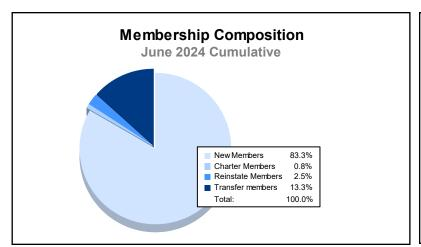
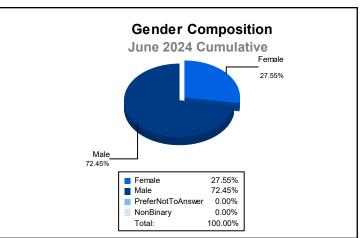
District 108TA3 As of June 2024 Cumulative

Year	New Clubs	Dropped Clubs	Gain/ Loss Clubs	New Members	Charter Members	Reinstate Members	Transfer Members	Total Member Added	Total Members Dropped	Gain/ Loss Members
2019-2020	1	0	1	76	25	30	9	140	170	-30
2020-2021	1	1	0	60	27	4	13	104	162	-58
2021-2022	0	0	0	103	8	6	7	124	152	-28
2022-2023	0	0	0	75	0	2	7	84	123	-39
2023-2024	0	0	0	100	1	3	16	120	158	-38
Average	0	0	0	83	12	9	10	114	153	-39









MBR0065 Page 2 of 2 9/11/2024 1:36:06PM